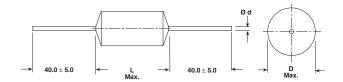


Not for new designs

Vishay Roederstein

Metallized Polycarbonate Film Capacitor Related Document: IEC 60384-6

Dimensions in millimeters



D	Ø D
≤ 7.0	0.7
< 16.0	0.8
≥ 16.5	1.0

MAIN APPLICATIONS

Storage, filter, timing and integrating circuits.

MARKING

Manufacturer's logo/type/C-value/rated voltage/tolerance/ date of manufacture

DIELECTRIC

Polycarbonate film

ELECTRODES

Vacuum deposited aluminum

COATING

Plastic-wrapping, epoxy resin sealed

CONSTRUCTION

Extended metallized film (refer to general information)

LEADS

Tinned wire

IEC TEST CLASSIFICATION

55/100/21, according to IEC 60068

OPERATING TEMPERATURE RANGE

55°C to + 100°C

CAPACITANCE RANGE $0.01\mu F$ to $10\mu F$

CAPACITANCE TOLERANCES

 $\pm 10\%$ (K), $\pm 5\%$ (J)

FEATURES

Product is completely lead (Pb)-free. Product is RoHS compliant.



RATED VOLTAGES (U_R) 63 VDC, 100 VDC, 250 VDC, 400 VDC



PERMISSIBLE AC VOLTAGES (RMS)

UP TO 60HZ

40 VAC, 63 VAC, 160 VAC, 200 VAC

TEST VOLTAGE (ELECTRODE/ELECTRODE)

1.6 x U_R for 2 s

INSULATION RESISTANCE

Measured at 100 VDC (63 VDC series measured at 50 VDC) after one minute

For C \leq 0.33 μ F and U_R > 100 VDC:

30,000 M Ω minimum value (100,000 M Ω typical value)

For C \leq 0.33 μ F and U_R \leq 100 VDC:

15,000 M Ω minimum value (50,000 M Ω typical value)

TIME CONSTANT

Measured at 100 VDC (63 VDC series measured at 50 VDC) after one minute

For C > $0.33\mu F$ and $U_R > 100$ VDC:

10,000 s minimum value (40,000 s typical value)

For C > 0.33 μ F and U_R \leq 100 VDC: 5,000 s minimum value (15,000 s typical value)

CAPACITANCE DRIFT

Up to + 40°C, ± 2% for a period of two years

DERATING FOR DC AND AC. CATEGORY VOLTAGE UC

 $At + 85^{\circ}C$: $U_C = 1.0 U_R$ $At + 100^{\circ}C$: $U_C = 0.8 U_R$

SELF INDUCTANCE

12 nH measured with 6mm long leads

PULL TEST ON LEADS

≥ 20 N in direction of leads according to IEC 60068-2-21

BEND TEST ON LEADS

2 bends through 90° with half of the force used in pull test

RELIABILITY

Operational life > 300,000 h Failure rate < 1 FIT (40°C and 0.5 x U_R)

For further details, please refer to the general information available at www.vishav.com/doc?26033

MAXIMUM PULSE RISE TIME

CAPACITOR	Maximum Pulse Rise Time d _v /d _t [V/μs]						
LENGTH (mm)	63 VDC	100 VDC	250 VDC	400 VDC			
14	17	23	38	61			
19	9	13	21	33			
26.5	6	8	13	20			
31.5	5	6	10	16			

If the maximum pulse voltage is less than the rated voltage higher d_v/d_t values can be permitted.

Document Number: 26028 Revision: 05-Jul-05

Vishay Roederstein

Metallized Polycarbonate Film Capacitor Related Document: IEC 60384-6



DISSIPATION FACTOR TAN δ

MEASURED AT	C ≤ 0.1µF	0.1μF < C ≤ 1.0μF	C > 1.0µF		
1kHz	3 x 10 ⁻³	3 x 10 ⁻³	3 x 10 ⁻³		
10kHz	4 x 10 ⁻³	4 x 10 ⁻³	_		
100kHz	10 x 10 ⁻³	_	_		
	Maximum values				

CAPACITANCE	CAPACITANCE CODE	COE 63 \	VOLTAGE VOLTAGE CODE 06 CODE 01 63 VDC/ 100 VDC/ 40 VAC 63 VAC		VOLTAGE CODE 25 250 VDC/ 160 VAC		VOLTAGE CODE 40 400 VDC/ 200 VAC		
		D	L	D	L	D	L	D	L
0.01μF	- 310	_	_	_	_	_	_	6.0	14.0
0.015μF	- 315	_	_	_	_	_	_	6.0	14.0
0.022μF	- 322	_	_		_	_	_	6.0	14.0
0.033μF	- 333	_	_	_	_	6.0	14.0	6.0	14.0
0.047μF	- 347	_	_	_	_	6.0	14.0	7.0	14.0
0.068μF	- 368	_	_	_	_	6.0	14.0	8.0	14.0
0.10μF	- 410	_	_	6.0	14.0	7.0	14.0	7.5	19.0
0.15μF	- 415	_	_	6.0	14.0	7.5	14.0	8.5	19.0
0.22μF	- 422	6.0	14.0	6.0	14.0	7.0	19.0	8.5	26.5
0.33μF	- 433	6.0	14.0	6.0	19.0	8.0	19.0	10.0	26.5
0.47μF	- 447	7.0	14.0	7.0	19.0	9.5	19.0	11.5	26.5
0.68μF	- 468	6.5	19.0	8.0	19.0	9.0	26.5	12.0	31.5
1.0μF	- 510	7.5	19.0	9.0	19.0	10.5	26.5	14.5	31.5
1.5μF	- 515	8.5	19.0	9.0	26.5	11.5	31.5	_	_
2.2μF	- 522	9.0	19.0	10.5	26.5	13.5	31.5	_	_
3.3μF	- 533	9.5	26.5	12.5	26.5	_	_		
4.7μF	- 547	11.0	26.5	13.0	31.5	_	_	_	_
6.8μF	- 568	12.0	31.5	15.5	31.5	_	_	_	_
10μF	- 610	14.0	31.5	17.5	31.5	_	_	_	_

Further C-values upon request

pcm = L + 3.5

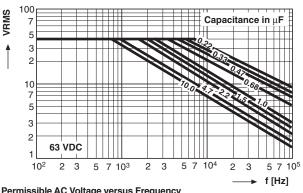
RECOMMENDED PACKAGING

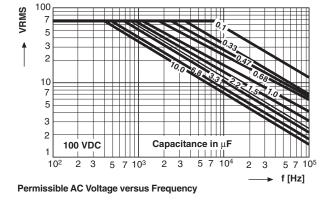
LETTER CODE	TYPE OF PACKAGING	REEL DIAMETER (mm)	ORDERING CODE EXAMPLE	
G	AMMO	_	MKC 1860-422/404-G	X
R	REEL	350	MKC 1860-422/404-R	X
_	BULK	_	MKC 1860-422/404	Х



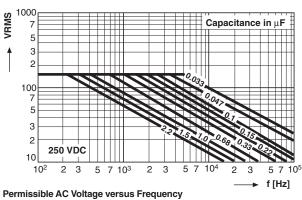
Metallized Polycarbonate Film Capacitor Related Document: IEC 60384-6

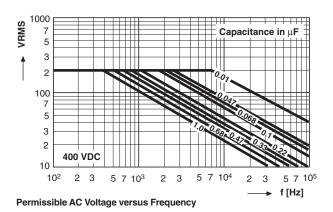
Vishay Roederstein





Permissible AC Voltage versus Frequency







Vishay

Disclaimer

All product specifications and data are subject to change without notice.

Vishay Intertechnology, Inc., its affiliates, agents, and employees, and all persons acting on its or their behalf (collectively, "Vishay"), disclaim any and all liability for any errors, inaccuracies or incompleteness contained herein or in any other disclosure relating to any product.

Vishay disclaims any and all liability arising out of the use or application of any product described herein or of any information provided herein to the maximum extent permitted by law. The product specifications do not expand or otherwise modify Vishay's terms and conditions of purchase, including but not limited to the warranty expressed therein, which apply to these products.

No license, express or implied, by estoppel or otherwise, to any intellectual property rights is granted by this document or by any conduct of Vishay.

The products shown herein are not designed for use in medical, life-saving, or life-sustaining applications unless otherwise expressly indicated. Customers using or selling Vishay products not expressly indicated for use in such applications do so entirely at their own risk and agree to fully indemnify Vishay for any damages arising or resulting from such use or sale. Please contact authorized Vishay personnel to obtain written terms and conditions regarding products designed for such applications.

Product names and markings noted herein may be trademarks of their respective owners.

Revision: 18-Jul-08

Document Number: 91000 www.vishay.com